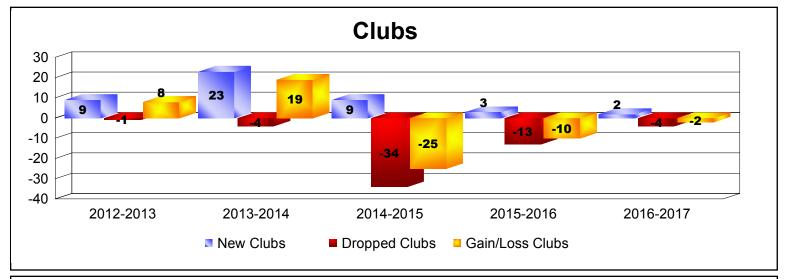
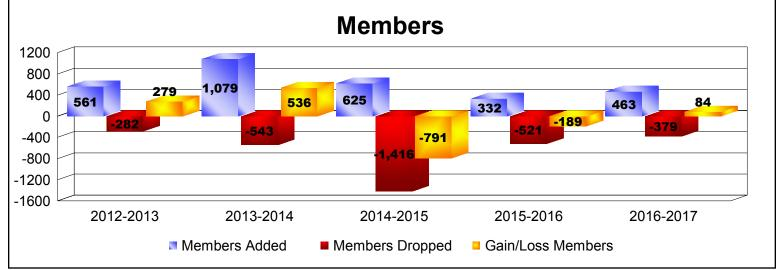
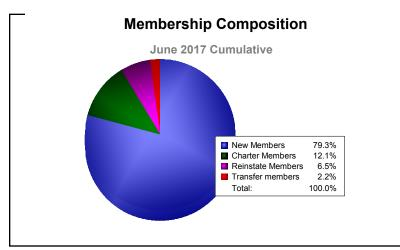
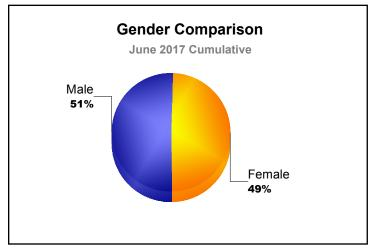
District 301D1 As of June 2017 Cumulative

| Year | New Clubs | Dropped Clubs | Gain/ Loss Clubs | New Members | Charter Members | Reinstate Members | Transfer Members | Total Member Added | Total Members Dropped | Gain/ Loss Members |
|-----------|--------------|------------------|------------------------|----------------|--------------------|----------------------|---------------------|--------------------------|-----------------------------|--------------------------|
| 2012-2013 | 9 | -1 | 8 | 320 | 191 | 46 | 4 | 561 | -282 | 279 |
| 2013-2014 | 23 | -4 | 19 | 322 | 673 | 76 | 8 | 1079 | -543 | 536 |
| 2014-2015 | 9 | -34 | -25 | 259 | 264 | 85 | 17 | 625 | -1416 | -791 |
| 2015-2016 | 3 | -13 | -10 | 216 | 71 | 35 | 10 | 332 | -521 | -189 |
| 2016-2017 | 2 | -4 | -2 | 367 | 56 | 30 | 10 | 463 | -379 | 84 |
| Average | 9 | -11 | -2 | 297 | 251 | 54 | 10 | 612 | -628 | -16 |









MBR0065 Page 1 of 1 7/21/2017 12:50:07PM